

# **Transport instructions**

#### Content

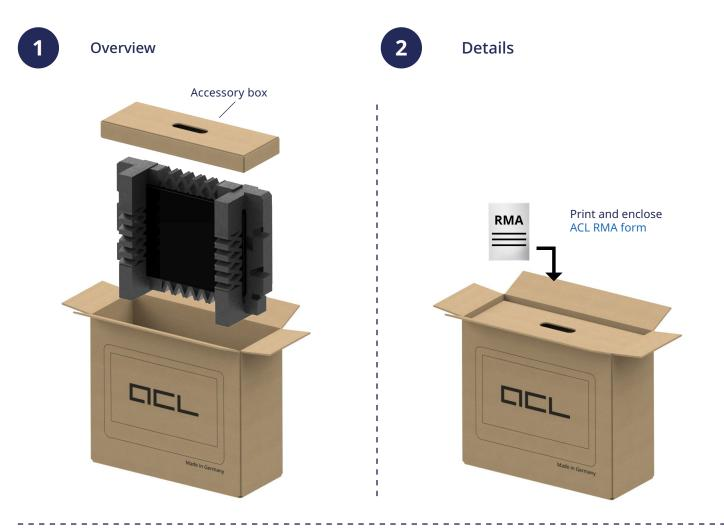
OR-PC <sup>®</sup> / OR-MD <sup>®</sup> 15 .																					 2
OR-PC <sup>®</sup> /OR-MD <sup>®</sup> 15(with	ı cable	cov	ver)	/19																•	 3
OR-PC <sup>®</sup> /OR-MD <sup>®</sup> 21/24			•							•										•	 4
OR-PC <sup>®</sup> /OR-MD <sup>®</sup> 27/32			•							•										•	 5
OR-PC <sup>®</sup> /OR-MD <sup>®</sup> 42/43																					
OR-PC <sup>®</sup> /OR-MD <sup>®</sup> 49/55			•							•								•		•	 7
OR-PC <sup>®</sup> 24 Hot Swap Batt	tery		•							•								•		•	 8
OR-PC <sup>®</sup> Box Mini																					 9
<b>OR-PC® Box / with option</b>	nal 10′	″ dis	pla	у																	 10

# Transport instructions OR-PC<sup>®</sup>/ OR-MD<sup>®</sup> 15



To avoid transport damage, we strongly recommend to use original ACL packaging material only. If you don't have suitable packaging we can send you all required materials for your device. Improper packaging can cause damage to individual components. Hence, ensure gentle handling during transport and loading and ensure that the transport conditions as described in the devices' manual, section 3.2 are met.

If you have any questions, please contact our service team: +49 341 23078-60 or service@acl.de



### 3

#### **Prepare shipment**

Seal the box and send it as a parcel



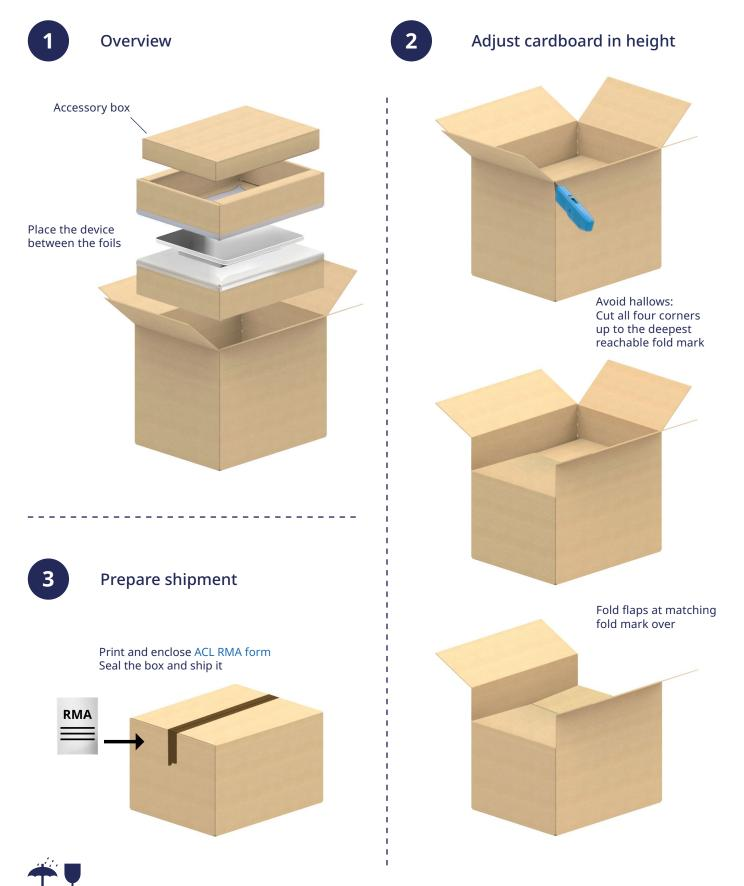


## Transport instructions OR-PC<sup>®</sup>/OR-MD<sup>®</sup> 15/19



To avoid transport damage, we strongly recommend to use original ACL packaging material only. If you don't have suitable packaging we can send you all required materials for your device. Improper packaging can cause damage to individual components. Hence, ensure gentle handling during transport and loading and ensure that the transport conditions as described in the devices' manual, section 3.2 are met.

If you have any questions, please contact our service team: +49 341 23078-60 or service@acl.de



# Transport instructions OR-PC<sup>®</sup>/OR-MD<sup>®</sup> 21/24




To avoid transport damage, we strongly recommend to use original ACL packaging material only. If you don't have suitable packaging we can send you all required materials for your device. Improper packaging can cause damage to individual components. Hence, ensure gentle handling during transport and loading and ensure that the transport conditions as described in the devices' manual, section 3.2 are met.

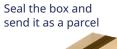
If you have any questions, please contact our service team: +49 341 23078-60 or service@acl.de



3

### Prepare single shipment







*Optional: max. 6 boxes when shipped on a pallet* 



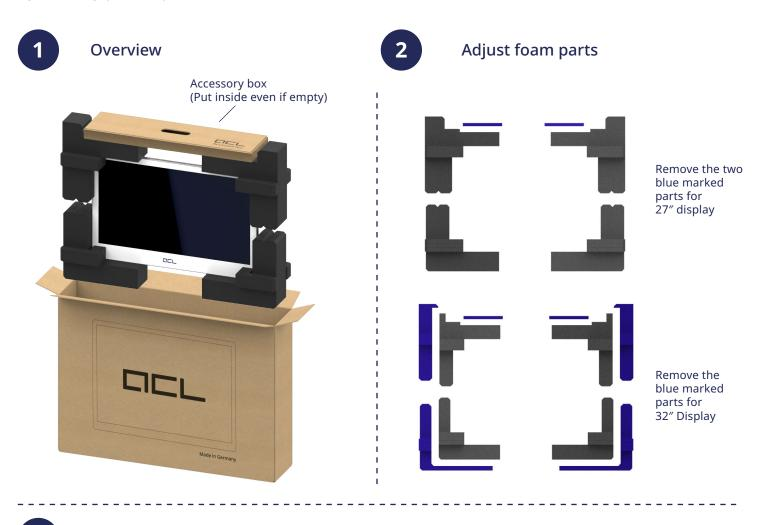


# Transport instructions OR-PC<sup>®</sup>/ OR-MD<sup>®</sup> 27/32



To avoid transport damage, we strongly recommend to use original ACL packaging material only. If you don't have suitable packaging we can send you all required materials for your device. Improper packaging can cause damage to individual components. Hence, ensure gentle handling during transport and loading and ensure that the transport conditions as described in the devices' manual, section 3.2 are met.

If you have any questions, please contact our service team: +49 341 23078-60 or service@acl.de



3

#### Prepare shipment



Seal the box and ship it strapped to a pallet








# Transport instructions OR-PC<sup>®</sup>/OR-MD<sup>®</sup> 42/43



To avoid transport damage, we strongly recommend to use original ACL packaging material only. If you don't have suitable packaging we can send you all required materials for your device. Improper packaging can cause damage to individual components. Hence, ensure gentle handling during transport and loading and ensure that the transport conditions as described in the devices' manual, section 3.2 are met.

2

If you have any questions, please contact our service team: +49 341 23078-60 or service@acl.de



Details

Place the device in the center so that there is approximately the same distance to the cardboard walls on both sides





Accessoires can be loosely placed in the cardboard box

3

### Prepare shipment







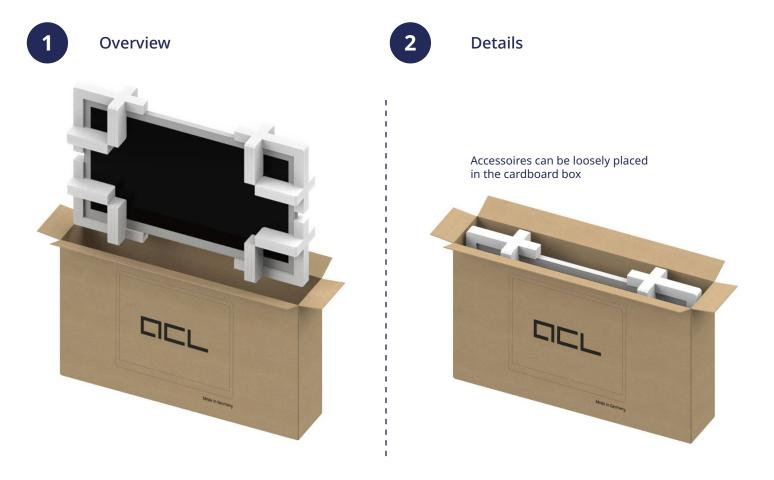


## Transport instructions OR-PC<sup>®</sup>/OR-MD<sup>®</sup> 49/55



To avoid transport damage, we strongly recommend to use original ACL packaging material only. If you don't have suitable packaging we can send you all required materials for your device. Improper packaging can cause damage to individual components. Hence, ensure gentle handling during transport and loading and ensure that the transport conditions as described in the devices' manual, section 3.2 are met.

If you have any questions, please contact our service team: +49 341 23078-60 or service@acl.de

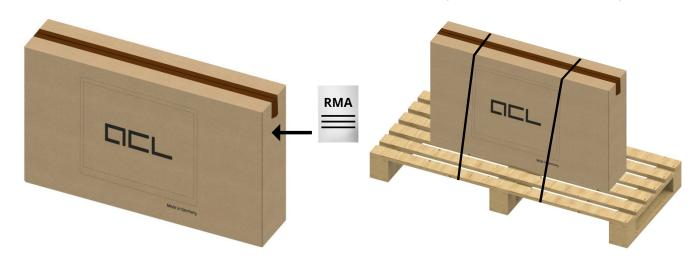


3

### **Prepare shipment**

Print and enclose ACL RMA form

Lash to pallet (min. 145 × 60 cm) and ship





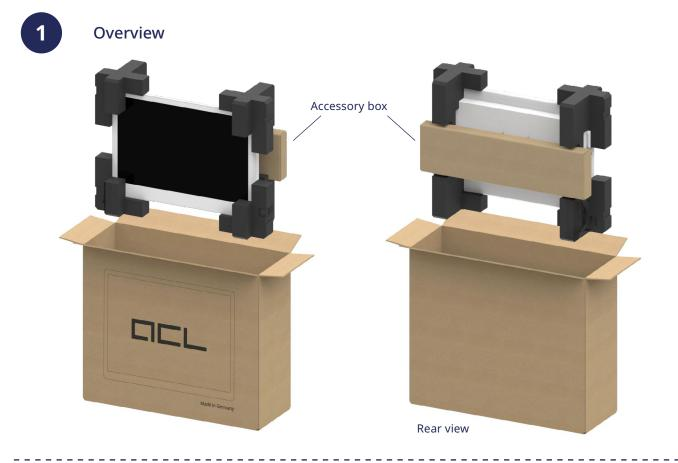


# Transport instructions OR-PC<sup>®</sup> 24 Hot Swap Battery



To avoid transport damage, we strongly recommend to use original ACL packaging material only. If you don't have suitable packaging we can send you all required materials for your device. Improper packaging can cause damage to individual components. Hence, ensure gentle handling during transport and loading and ensure that the transport conditions as described in the devices' manual, section 3.2 are met.

If you have any questions, please contact our service team: +49 341 23078-60 or service@acl.de



2

### Prepare shipment

Print and enclose ACL RMA form



Seal the box and send it as a parcel



*Optional: max. 5 boxes when shipped on a pallet* 



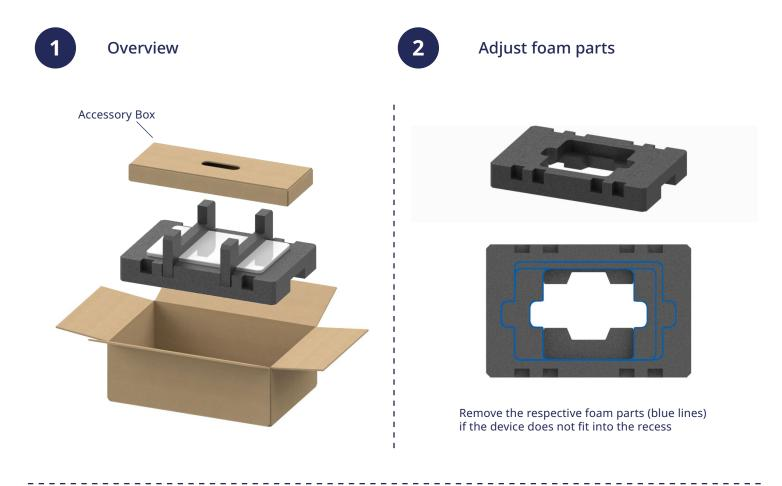


# Transport instructions OR-PC<sup>®</sup> Box Mini



To avoid transport damage, we strongly recommend to use original ACL packaging material only. If you don't have suitable packaging we can send you all required materials for your device. Improper packaging can cause damage to individual components. Hence, ensure gentle handling during transport and loading and ensure that the transport conditions as described in the devices' manual, section 3.2 are met.


If you have any questions, please contact our service team: +49 341 23078-60 or service@acl.de



3

#### Prepare shipment

#### Print and enclose ACL RMA form



Seal the box and send it as a parcel





## Transport instructions OR-PC<sup>®</sup> Box / with optional 10<sup>"</sup> display



To avoid transport damage, we strongly recommend to use original ACL packaging material only. If you don't have suitable packaging we can send you all required materials for your device. Improper packaging can cause damage to individual components. Hence, ensure gentle handling during transport and loading and ensure that the transport conditions as described in the devices' manual, section 3.2 are met.

If you have any questions, please contact our service team: +49 341 23078-60 or service@acl.de

Overview



OR-PC Box®



OR-PC Box<sup>®</sup> with optional 10" display

Prepare shipment

#### Print and enclose ACL RMA form



Seal the box and send it as a parcel





3